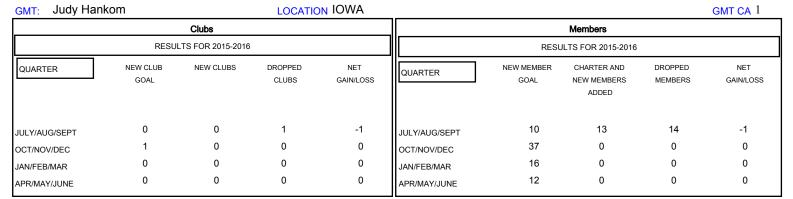
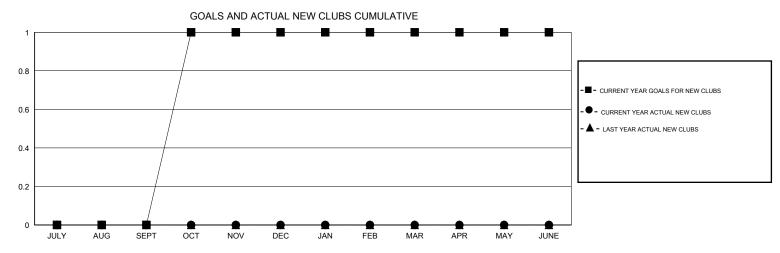


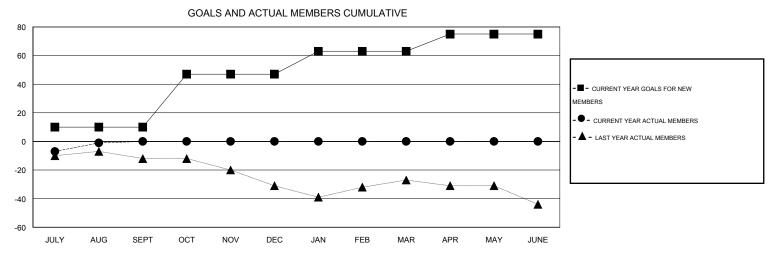
MONTHLY MEMBERSHIP PROGRESS REPORT

District 9 NC

Results as of: 8/31/2015







| DROPPED CLUBS: 1 | | 8 CLUBS OF 50 ADDED 1 OR MORE NEW MEMBERS | GENDER DISTRIBUTION MALE 1,025 (79.46%) | | |
|------------------|----|----------------------------------------------|------------------------------------------|--------------|-----|
| DROPPED MEMBERS | | | FEMALE | 265 (20.54%) | |
| DECEASED | 2 | CLICK HERE FOR HEALTH ASSESSMENT DATA | | | 400 |
| CLUB CANCELLED | 0 | | | | 198 |
| OTHER | 12 | | HEAD OF HOUSEHOLD | | 99 |
| TOTAL | 14 | | NON-HEAD OF HOUSEHOLD | | 99 |